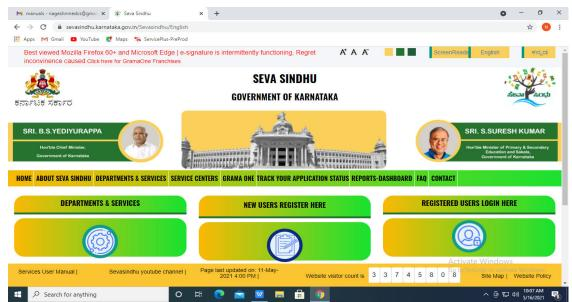
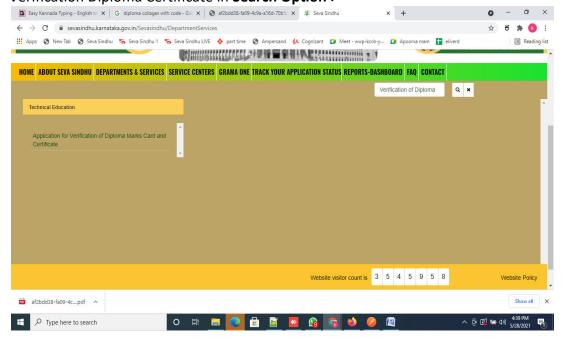
## ತಾಂತ್ರಿಕ ಶಿಕ್ಷಣ ಇಲಾಖೆ Department of Technical Education ಡಿಪ್ಲೊಮಾ ಅಂಕಪಟ್ಟಿ ಮತ್ತು ಪ್ರಮಾಣಪತ್ರದ ಪರಿಶೀಲನೆಗೆ ಅರ್ಜಿ Application for Verification of Diploma Marks Card and Certificate

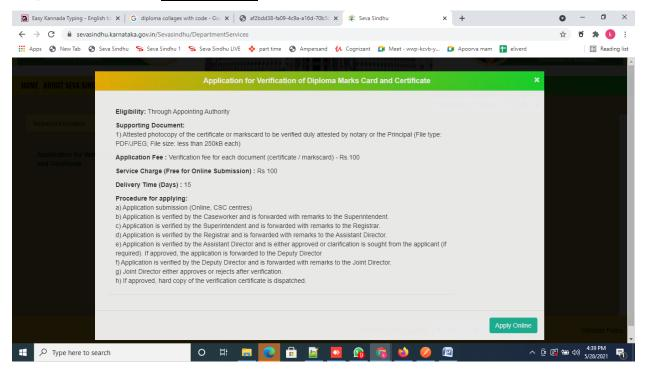
Step 1: Go to sevasindhu.karnataka.gov.in website and click on Departments & Services



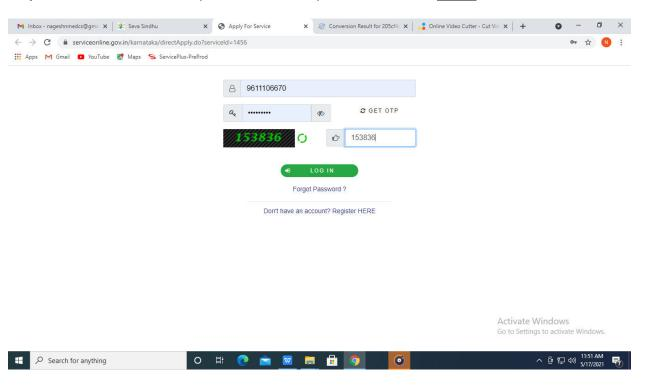
Step 2: Click on <u>Department of Technical Education</u> and select <u>Application for Verification of Diploma Marks Card and Certificate</u>. Alternatively, you can search for Application for Verification Diploma Certificate in **Search Option**.



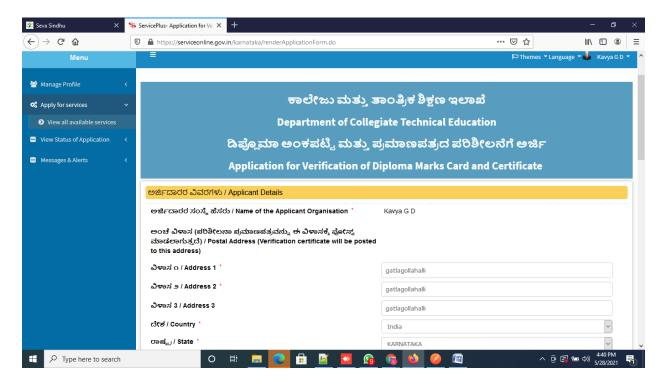
Step 3 : Click on Apply online



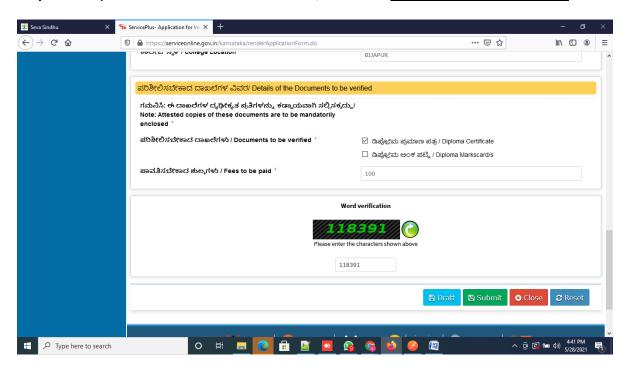
Step 4: Enter the username, password/OTP, captcha and click on Log In button



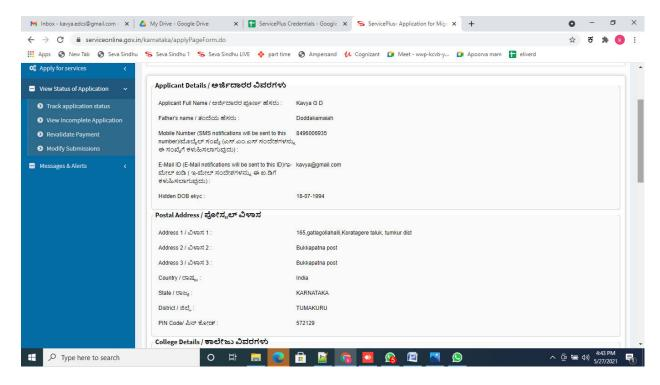
Step 5: Fill the Applicant Details & Photocopies details



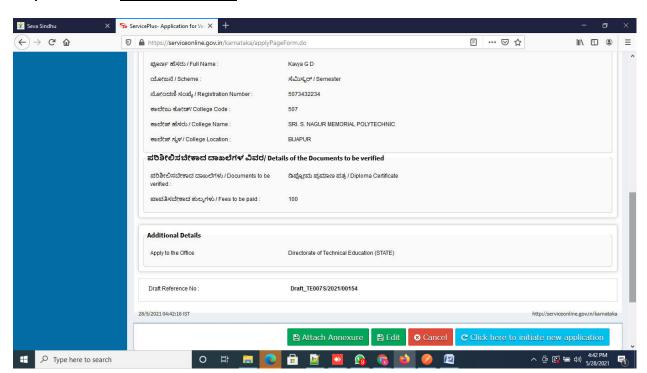
Step 6: Verify the details. If details are correct, select the checkbox ("Yes") & Submit



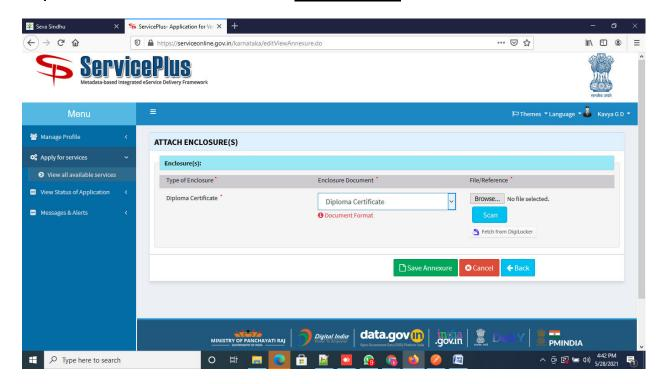
## Step 7: A fully filled form will be generated for user verification



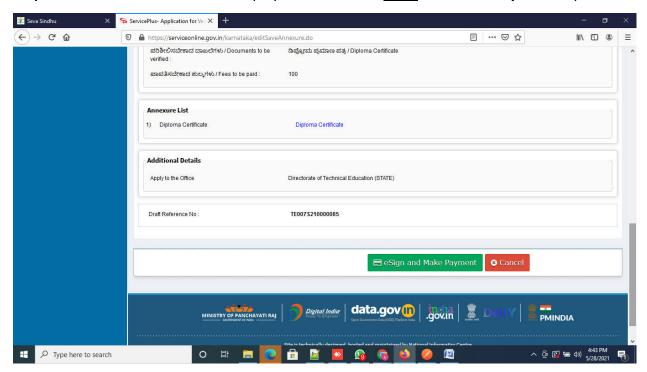
## Step 8: Click on Attach annexures



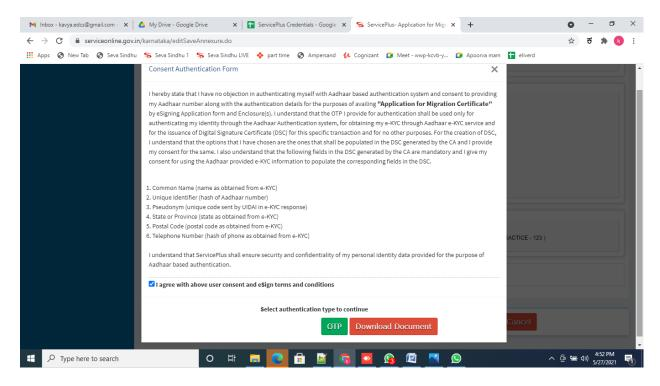
Step 9: Attach the annexures and click on save annexures



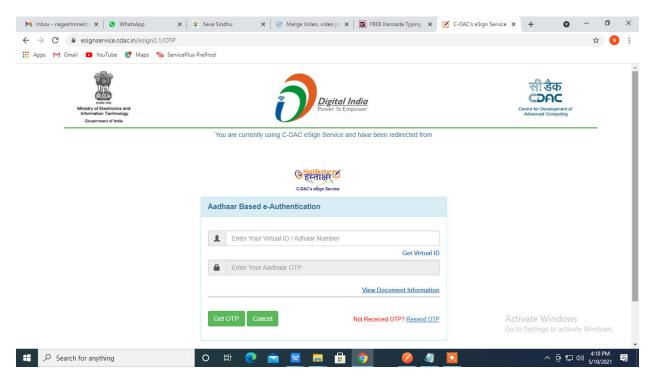
Step 10: Saved annexures will be displayed and click on **Esign And Make Payment** to proceed.



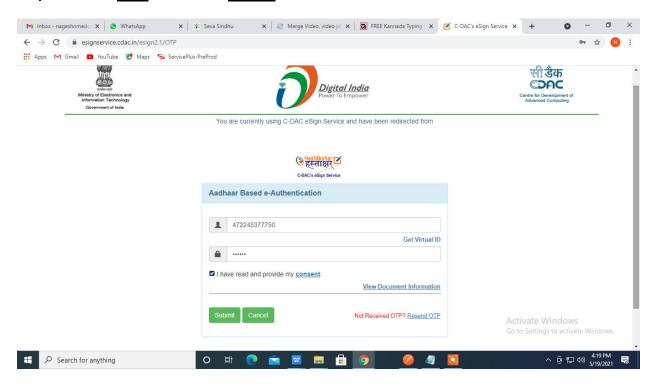
**Step 11 :** Click on I agree with above user consent and eSign terms and conditions and Select authentication type to continue



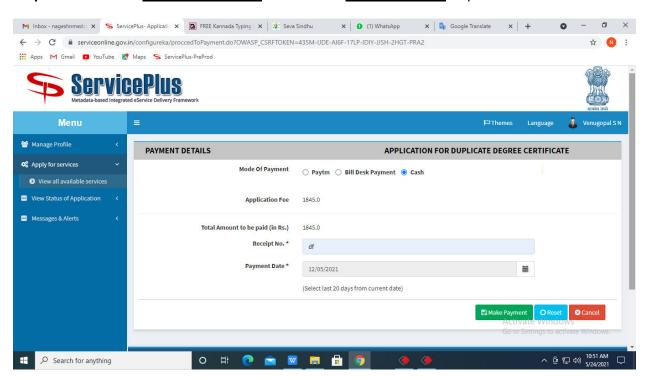
Step 12 : Enter Aadhar Number and click on get OTP



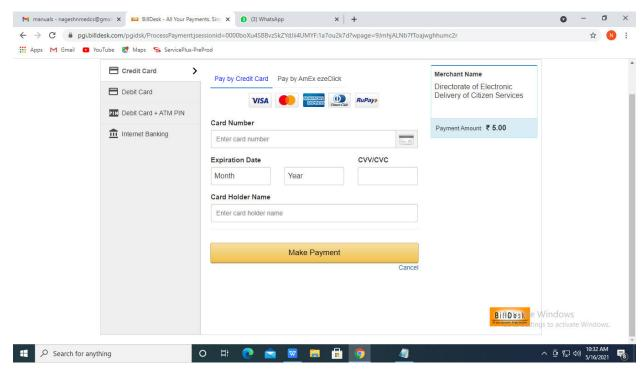
## Step 13: Enter OTP and click on Submit



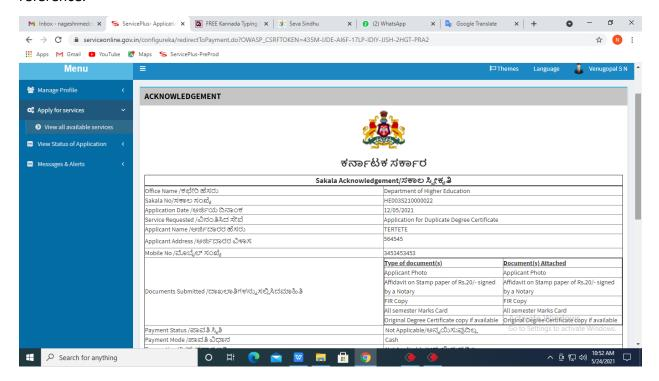
Step 14 : Select the Mode of Payment and click on Make Payment to proceed



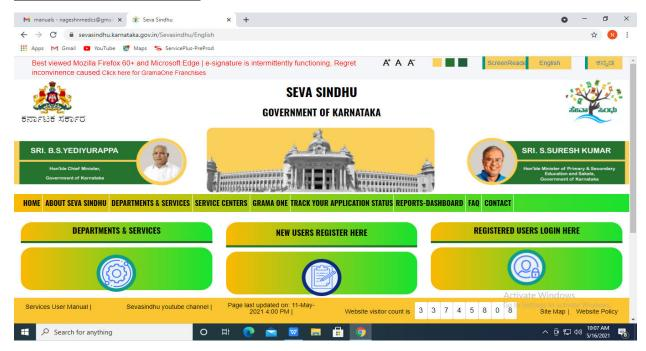
**Step 15:** Select preferred payment method (Credit Card/Debit Card/Internet Banking), enter the required details and click on make payment



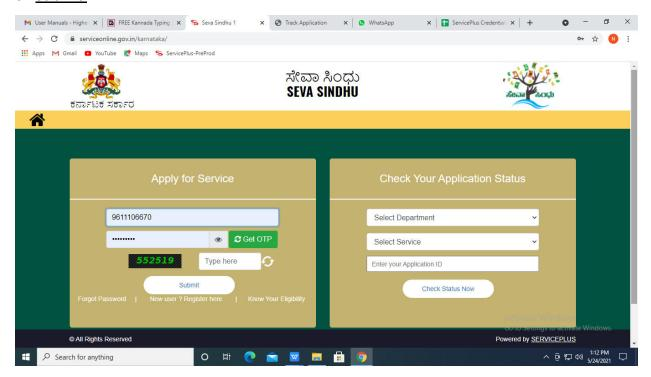
**Step 16**: After payment is successful, acknowledgement will be generated. Acknowledgment consists of applicant details, application details and the payment details for applicant's reference.



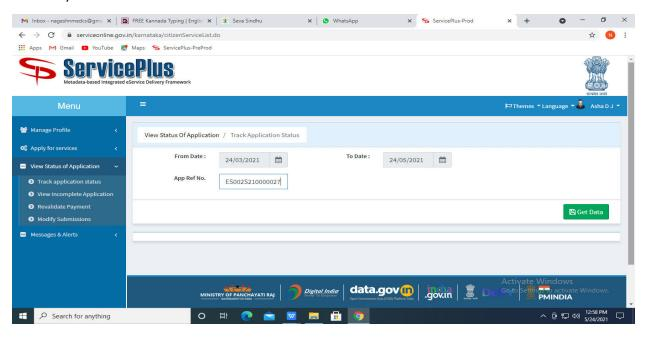
**Step 17 :** To download the certificate, go to the **sevasindhu.karnataka.gov.in** and click on **Registered Users Login Here** 



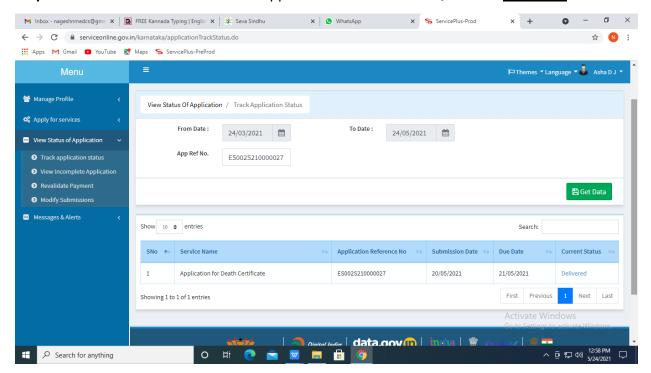
**Step 18**: Once the login page is open, enter your username, password/OTP, captcha and click on **Submit.** 



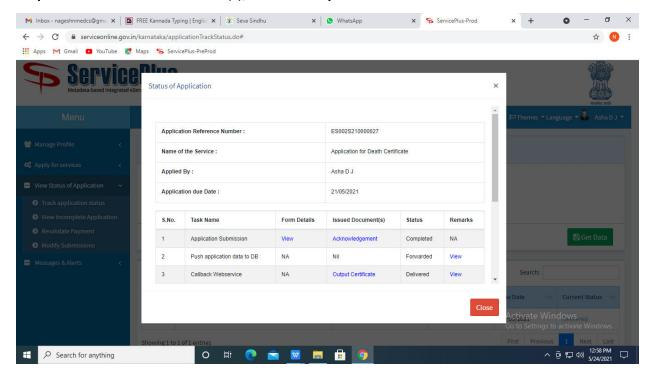
**Step 19**: Click on **View Status of Application** --> **Track application status**. Enter Application Reference Number (you can refer to Acknowledgment/SMS to get Application Reference Number) and click on **Get Data**.



Step 20: Check Current Status of the application. If it is delivered, Click on Delivered.



Step 21: Under Issue Document(s), click on Output certificate



**Step 22**: Application for Verification of Diploma Marks Card and Output Certificate will be downloaded. You can print the certificate if required.

